# **IA261-I/IA262-I Series**

Arm-based 200 MHz industrial computer with 2 LAN ports, up to 4 isolated serial ports, 2 CAN ports, 8 DIs, 8 DOs, 1 VGA port



#### **Features and Benefits**

- Cirrus Logic EP9315 Arm9 CPU, 200 MHz
- 128 MB RAM onboard, 32 MB flash disk
- · VGA interface for field-site monitoring
- 2 KV digitally isolated RS-232/422/485 serial ports
- Dual 10/100 Mbps Ethernet ports
- 8 + 8 DI/DO with 3 KV optical isolation protection
- 12 to 48 VDC redundant power input design
- Supports CompactFlash and USB 2.0 hosts
- Ready-to-run Linux or WinCE 6.0 platform
- -40 to 75°C wide-temperature models available

#### **Certifications**







#### Introduction

The IA261-I/262-I embedded computers come with 2 (IA262-I) or 4 (IA261-I) RS-232/422/485 serial ports, dual CAN ports (IA262-I only), dual Ethernet ports, 8 digital input channels, 8 digital output channels, VGA output, 2 USB hosts, and a CompactFlash socket. The computers are housed in a compact, IP40-rated, industrial-strength aluminum case.

The IA261-I/262-I computers use the Cirrus Logic EP9315 Arm9, 32-bit, 200 MHz RISC CPU. This powerful computing engine supports several useful communication functions, but will not generate too much heat. The built-in 32 MB NOR Flash ROM and 128 MB SDRAM provide enough memory to run your application software directly on the IA261-I/262-I.

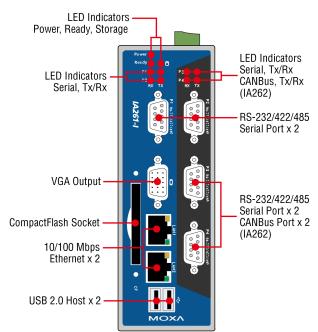
With their built-in VGA output interface, the IA261-I/262-I embedded computers are suitable for use with SCADA systems in industrial applications, such as manufacturing automation, production line process monitoring, and mining automation, that require VGA and HMI features.

The IA261-I/262-I computers support RS-232/422/485, CAN bus, digital I/O, come with 2 KV isolation protection, and have dual LAN ports, making them ideal as communication platforms for industrial applications that require network redundancy. In addition to the standard models, widetemperature (-40 to 75°C) models are available for use in harsh industrial automation environments.

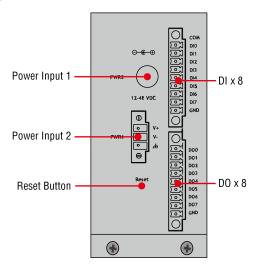


# **Appearance**

### **Front View**



### **Top View**



# **Specifications**

### Computer

Computer					
CPU	Cirrus EP9315 Arm9, 200 MHz				
Supported OS	Linux kernel version 2.6 Windows Embedded Compact 6.0				
Memory					
Flash	32 MB				
SDRAM	128 MB				
Computer Interface					
Serial Ports	IA261-I Series: RS-232/422/485 ports x 4, software-selectable (DB9 male) IA262-I Series: RS-232/422/485 ports x 2, software-selectable (DB9 male)				
USB 2.0	USB 2.0 hosts x 2, type-A connectors				
Digital Input	DIs x 8				
Digital Output	DOs x 8				
Video Output	VGA x 1, 15-pin D-sub connector (female)				
Console Port	RS-232 (TxD, RxD, GND), 4-pin header output (115200, n, 8, 1)				
Storage Slot	CF slots x 1				
Input/Output Interface					
Isolation	3k VDC or 2k Vrms				
Digital Inputs					
Connector	Screw-fastened Euroblock terminal				
Dry Contact	On: short to GND Off: open				

Sensor Type	Dry contact Wet Contact (NPN or PNP)				
Wet Contact (DI to COM)	On: 10 to 30 VDC Off: 0 to 3 VDC				
Digital Outputs					
Connector	Screw-fastened Euroblock terminal				
Current Rating	200 mA per channel				
I/O Type	Sink				
Ethernet Interface					
10/100BaseT(X) Ports (RJ45 connector)	2				
Magnetic Isolation Protection	1.5 kV (built-in)				
USB Interface					
Storage Port	USB Type A				
USB Standards	USB 1.1/2.0 compliant				
LED Indicators					
System	Power x 1 System Ready x 1 Storage x 1				
LAN	2 per port (10/100/1000 Mbps)				
Serial	2 per port (Tx, Rx)				
CAN	2 per port (Tx, Rx)				
Display					
Pixels	1024 x 768				
Serial Interface					
Baudrate	50 bps to 921.6 kbps (supports non-standard baudrates)				
Connector	DB9 male				
Data Bits	5, 6, 7, 8				
Flow Control	RTS/CTS, XON/XOFF, ADDC® (automatic data direction control) for RS-485, RTS Toggle (RS-232 only)				
Isolation	2 kV (I models)				
No. of Ports	IA261-I Series: 4 IA262-I Series: 2				
Parity	None, Even, Odd, Space, Mark				
RS-485 Data Direction Control	ADDC® (automatic data direction control)				
Serial Standards	RS-232/422/485				
Stop Bits	1, 1.5, 2				



Serial Signals						
RS-232	TxD, RxD, RTS, CTS, DTR, DSR, DCD, GND					
RS-422	Tx+, Tx-, Rx+, Rx-, GND					
RS-485-2w	Data+, Data-, GND					
RS-485-4w	Tx+, Tx-, Rx+, Rx-, GND					
Serial Software Features						
Industrial Protocols	IA262 Series: CAN 2.0A, IA262 Series: CAN 2.0B					
CAN Interface						
Baudrate	10 to 1000 kbps					
Connector	DB9 male					
Isolation	2 kV (built-in)					
No. of Ports	2					
Signals	CAN_L, CAN_H, CAN Signal GND					
Terminator	120 ohms					
Power Parameters						
Connection	Removable terminal block					
Input Current	450 mA @ 24 VDC					
Input Voltage	12 to 48 VDC, Redundant dual inputs					
No. of Power Inputs	2					
Operating Voltage	12 to 48 VDC					
Power Connector	3-pin terminal block					
Power Consumption	11 W (max.)					
Source of Input Power	Power input jack					
Physical Characteristics						
Housing	Metal					
Dimensions	60 x 115 x 152 mm (2.36 x 4.53 x 5.98 in)					
Weight	950 g (2.09 lb)					
Installation	DIN-rail mounting (with optional kit), Wall mounting (with optional kit)					
Environmental Limits						
Operating Temperature	Standard Models: -10 to 60°C (14 to 140°F) Wide Temp. Models: -40 to 75°C (-40 to 167°F)					
Storage Temperature (package included)	Standard Models: -20 to 80°C (-4 to 176°F) Wide Temp. Models: -40 to 85°C (-40 to 185°F)					



Ambient Relative Humidity

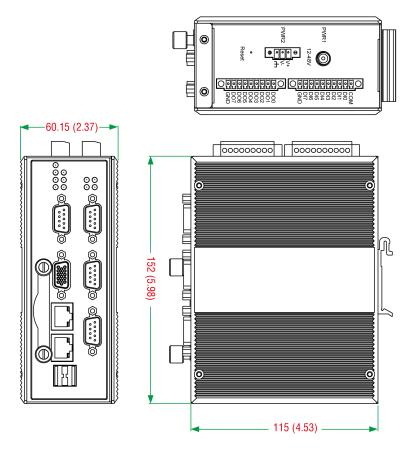
5 to 95% (non-condensing)

Standards and Certifications					
EMC	EN 55032/24, EN 61000-6-2/-6-4, EN 61000-3-2 Class D, EN 61000-3-3				
ЕМІ	CISPR 32, FCC Part 15B Class A				
EMS	IEC 61000-4-11 DIPs IEC 61000-4-2 ESD: Contact: 4 kV; Air: 8 kV IEC 61000-4-3 RS: 80 MHz to 1 GHz: 10 V/m IEC 61000-4-4 EFT: Power: 1 kV; Signal: 0.5 kV IEC 61000-4-5 Surge: Power: 1 kV; Signal: 1 kV IEC 61000-4-6 CS: 150 kHz to 80 MHz: 10 V/m; Signal: 10 V/m IEC 61000-4-8 PFMF				
Safety	EN 60950-1, IEC 60950-1, UL 60950-1				
Shock	IEC 60068-2-27				
Vibration	IEC-68-2-34				
Declaration					
Green Product	RoHS, CRoHS, WEEE				
MTBF					
Time	IA261-I Series: 118,752 hrs IA262-I Series: 131,832 hrs				
Standards	Telcordia (Bellcore), GB				
Warranty					
Warranty Period	5 years				
Details	See www.moxa.com/warranty				
Package Contents					
Device	1 x IA261-I/IA262-I Series computer				
Installation Kit	1 x DIN-rail kit 1 x wall-mounting kit				
Cable	1 x 4-pin header to DB9 console port 1 x DB9 male to RJ45 8-pin 1 x Ethernet, crossover 1 x terminal block to power jack converter				
Power Supply	1 x power adapter, universal				
Documentation	1 x document and software CD 1 x product certificates of quality inspection, Simplified Chinese 1 x product notice, Simplified Chinese 1 x quick installation guide 1 x warranty card				



## **Dimensions**

Unit: mm (inch)



# **Ordering Information**

Model Name	Serial Ports	CAN Ports	LAN Ports	DI/DO	USB 2.0	os	Operating Temp.
IA261-I-CE	4	-	2	8/8	2	WinCE 6.0	-10 to 60°C
IA261-I-LX	4	-	2	8/8	2	Linux 2.6	-10 to 60°C
IA262-I-CE	2	2	2	8/8	2	WinCE 6.0	-10 to 60°C
IA262-I-LX	2	2	2	8/8	2	Linux 2.6	-10 to 60°C
IA261-I-T-CE	4	-	2	8/8	2	WinCE 6.0	-40 to 75°C
IA261-I-T-LX	4	-	2	8/8	2	Linux 2.6	-40 to 75°C
IA262-I-T-CE	2	2	2	8/8	2	WinCE 6.0	-40 to 75°C
IA262-I-T-LX	2	2	2	8/8	2	Linux 2.6	-40 to 75°C

© Moxa Inc. All rights reserved. Updated Jan 22, 2020.

This document and any portion thereof may not be reproduced or used in any manner whatsoever without the express written permission of Moxa Inc. Product specifications subject to change without notice. Visit our website for the most up-to-date product information.