W315/325/345

RISC-based embedded computers with GSM/GPRS, LAN, and 1, 2, or 4 serial ports



- > MOXA ART ARM9 32-bit 192 MHz processor
- ightarrow 32 or 64 MB RAM, and 16 MB flash disk onboard
- > Built-in quad band GSM/GPRS 850/900/1800/1900 MHz
- ightarrow GPRS Class 10, coding scheme from CS1 to CS4 supported
- ightarrow 1, 2, or 4 software-selectable RS-232/422/485 serial ports
- ightarrow 10/100 Mbps Ethernet for network redundancy
- ightarrow Designed to withstand 5 g's of continuous vibration and 50-g shocks
- > Relay Output for external alarm connection (W345 only)
- > SD slot for storage expansion
- > Ready-to-run Linux Kernel 2.6 platform
- > DIN-rail or wall-mount installation
- > Robust, fanless design

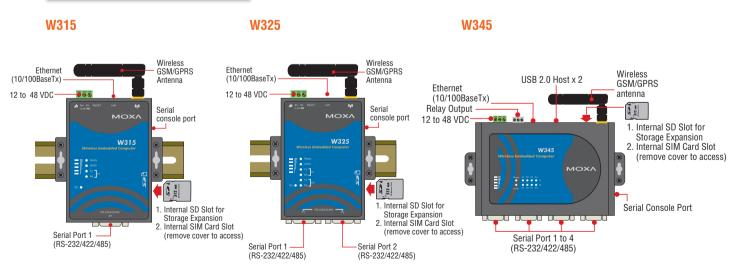


Overview

The W315/325/345 are embedded Linux computers that feature 1, 2, or 4 software selectable RS-232/422/485 ports, 1 Ethernet port, and quad-band GSM/GPRS 850/900/1800/1900 MHz for cellular communication. In addition, the W345 has 2 USB 2.0 hosts and 1 relay output, and the W325 and W345 come with an SD socket for external storage expansion. The W315/325/345 computers' Linux OS runs on

the MOXA ART 32-bit ARM9 processor, which provides a powerful and reliable platform for harsh, industrial environments. You will find these computers ideal for a variety of machine-to-machine applications, including data acquisition, protocol conversion, and remote device control and monitoring.

Appearance



Hardware Specifications

Computer

CPU: MOXA ART ARM9 32-bit RISC CPU, 192 MHz OS (pre-installed): Embedded Linux with MMU support DRAM: W315/325: 32 MB W345: 64 MB

Flash: 16 MB

USB: (W345 only) USB 2.0 compliant hosts x 2, type A connector Relay Output: (W345 only)

- Form C, SPDT x 1
- Normal Switching Capacity: 2A @30 VDC
- Switching Power: 60 W max.
- Switching Voltage: 220 VDC max.
- Switching Current: 2 A max.
- Operating Time: 4 ms @ 20°C
- Initial Contact Resistance: 100 milli-ohm max.

Storage

Storage Expansion: SD slot

Ethernet Interface

LAN: 1 auto-sensing 10/100 Mbps port (RJ45) Magnetic Isolation Protection: 1.5 KV built-in

Cellular Interface

Cellular Modes: GSM, GPRS Radio Frequency Bands: 850/900/1800/1900 MHz GPRS Class: 10

Coding Schemes: CS1 to CS4

Serial Interface

Serial Standards: 1, 2, or 4 RS-232/422/485 ports, softwareselectable (DB9 male) ESD Protection: 15 KV ESD protection for all signals Console Port: RS-232 interface (TxD, RxD, GND), with 4-pin pin header output

Serial Communication Parameters

Data Bits: 5, 6, 7, 8 Stop Bits: 1, 1.5, 2 Parity: None, Even, Odd, Space, Mark Flow Control: RTS/CTS, XON/XOFF, ADDC[™] (automatic data direction control) for RS-485 Baudrate: 50 bps to 921.6 Kbps (non-standard baudrates supported; see user's manual for details)

Serial Signals

RS-232: TxD, RxD, DTR, DSR, RTS, CTS, DCD, GND RS-422: TxD+, TxD-, RxD+, RxD-, GND RS-485-4w: TxD+, TxD-, RxD+, RxD-, GND RS-485-2w: Data+, Data-, GND

LEDs

System: W315: Ready, SD W325: Ready, SD W345: Ready, SD LAN: 10M/Link, 100M/Link (on connector) Cellular: GPRS Enabled, GSM Signal Strength Serial: TxD, RxD

Switches and Buttons

Reset Button: Supports "Reset to Factory Default" Physical Characteristics Housing: Aluminum (1 mm) Weight: W315/325: 195 g W345: 400 g Dimensions: (without ears or antenna) W315: 77 x 111 x 26 mm (3.03 x 4.37 x 1.02 in) W325: 77 x 111 x 26 mm (3.03 x 4.37 x 1.02 in) W345: 150 x 100 x 38 mm (5.91 x 3.94 x 1.50 in) Mounting: DIN-rail (requires optional DK-35A DIN-rail kit), wall Antenna Length: 110 mm

Environmental Limits

Operating Temperature: -10 to 60°C (14 to 140°F) Operating Humidity: 5 to 95% RH Storage Temperature: -20 to 80°C (-4 to 176°F) Anti-vibration: 5 g @ IEC-68-2-6, sine wave, 5-500 Hz, 1 Oct./min, 1 hr/axis Anti-shock: 50 g @ IEC-68-2-6, half-sine wave, 30 ms Power Requirements

Input Voltage: 12 to 48 VDC

Power Consumption: W315/325: 4.8 W • 200 mA @ 24 VDC • 400 mA @ 12 VDC W345: With no load on USB ports: 7.2 W • 300 mA @ 24 VDC • 600 mA @ 12 VDC With full load on USB ports: 14.4 W • 600 mA @ 24 VDC • 1200 mA @ 12 VDC Regulatory Approvals

EMC: CE (EN55022 Class A, EN61000-3-2, EN61000-3-3, EN55024), FCC (Part 15 Subpart B, CISPR 22 Class A, ANSI C63.4) Safety: UL/cUL (UL60950-1), LVD (EN 60950-1) R&TTE: EN301 489-1, EN301 489-7, EN301 511 Safety: LVD: EN60950-1 UL/cUL: UL60950-1, CSA C22.2 No. 60950-1-03 Green Product: RoHS, CRoHS, WEEE

Reliability

Alert Tools: Built-in buzzer and RTC (real-time clock) with battery backup Automatic Reboot Trigger: Built-in WDT (watchdog timer) Warranty Warranty Period: 5 years Details: See www.moxa.com/warranty

Software Specifications

Linux

Kernel Version: 2.6.9
Boot Loader: Redboot
Protocol Stack: TCP, UDP, IPv4, SNMP V1, ICMP, IGMP, ARP, HTTP, CHAP, PAP, SSH 1.0/ 2.0, SSL, DHCP, NTP, NFS, SMTP, Telnet, FTP, PPP, PPPoE
File System: JFFS2 (on-board flash)
System Utilities: bash, busybox, tinylogin, telnet, ftp, scp telnetd: Telnet Server daemon
ftpd: FTP server daemon
sshd: Secure shell server
Apache: Web server daemon, supporting PHP and XML openvpn: Virtual private network service manager
iptables: Firewall service manager

pppd: dial in/out over serial port daemon & PPPoE

snmpd: snmpd agent daemon

inetd: TCP server manager program

Application Development Environment:

- MOXA Linux API Library
- Linux Tool Chain: Gcc, Glibc, GDB

• BINEncryptor: Encryption tool for binary files, based on "Moxa Intellectual Protection Technology" (Patented)

Device Drivers:

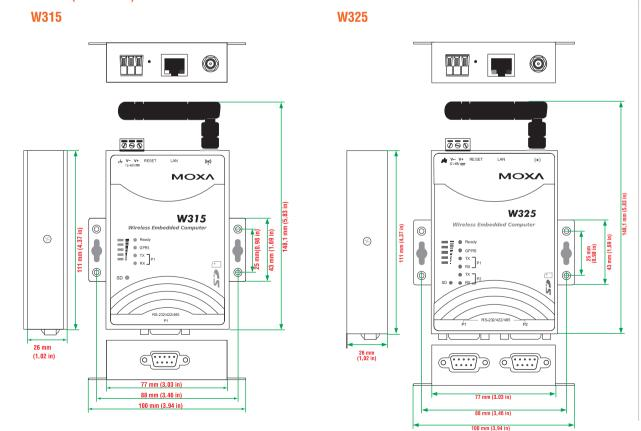
W315/325: UART, RTC, Buzzer, SD Card

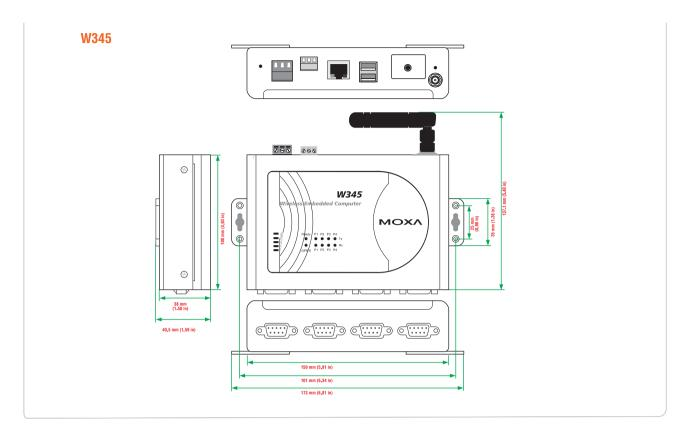
W345: UART, RTC, Buzzer, SD Card, USB (supports USB flash disk), DO **Software Encryption Lock:**

BINEncryptor: Encryption tool for binary files (based on patented Moxa technology)

Model Name	Serial Ports	LAN Port	WLAN	Cellular	Relay Output	Storage		0\$
	RS-232/422/485	10/100 Mbps	802.11a/b/g	GSM/GPRS Quad Band		SD	USB	03
W315	1	1	-	\checkmark	-	\checkmark	-	Linux
W325	2	1	-	\checkmark	-	\checkmark	-	Linux
W345	4	1	-	\checkmark	1	\checkmark	2	Linux

Dimensions (unit = mm)





Crdering Information

Available Models

W315-LX: RISC-based wireless embedded computer with GSM/GPRS, 1 serial port, LAN, and SD W325-LX: RISC-based wireless embedded computer with GSM/GPRS, 2 serial ports, LAN, and SD W345-LX: RISC-based wireless embedded computer with GSM/GPRS, 4 serial ports, LAN, SD, USB, and relay output

Optional Accessories (can be purchased separately)

DK-35A: Mounting kit for 35-mm DIN-Rail

Package Checklist -

- W315 or W325 or W345 computer
- Wall mounting kit
- Ethernet cable: RJ45 to RJ45 cross-over cable, 100 cm
- CBL-4PINDB9F-100: 4-pin pin header to DB9 female console port cable, 100 cm
- Universal power adaptor (including terminal block to power jack converter)
- GSM/GPRS Antenna
- Document and Software CD
- · Quick Installation Guide (printed)
- Warranty Card